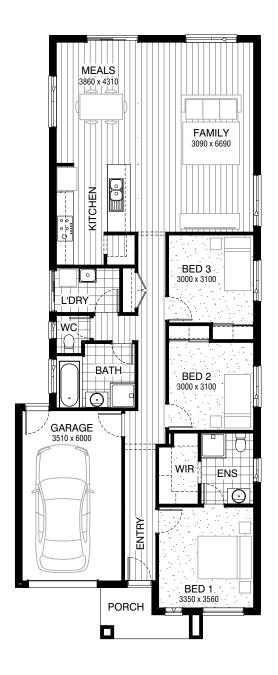
10.0m 28.0m

Total squares 17.3sq

⊟3

__2





FLOORPLAN OPTIONS

All available ready-to-go floorplan options for this design can be viewed on the following pages, or visit www.burbank.com.au.

Facades available:	
Arkley, Drysdale, Haring	
Overall home width	8.63m
Overall home length	21.23m

Total	160.6m ²	17.3sq
Porch	4.7m ²	0.5sq
Garage	23.7m ²	2.6sq
Residence	132.2m ²	14.2sq

Listed details based on Drysdale facade floorplan (illustrated)
^ This design is suitable for small lot housing code

10.0m 28.0m

FLOORPLAN OPTIONS

⊟3

__2





KITCHEN OPTION STANDARD COLOUR BOARD

Provide Kitchen Option with 1no. laminated Open shelf above refrigerator space, 2no. 800mm base cupboards, 2no. 800mm overhead cupboards, 1 no. 900mm underbench oven and 1no. 900mm hotplate 1 no. 900mm retractable range hood concealed within overhead cupboard, 1no. 450mm drawers, 1no. 900mm base cupboard, 1no. laminated DW provision, 1no. 400mm base cupboard,
Provide additional tiled splash back and bench top to suit.

Option contains standard specification

10.0m 28.0m

FLOORPLAN OPTIONS

⊟3

__2





KITCHEN OPTION UPGRADE COLOUR BOARD

Provide Kitchen Option with 1no. laminated Open shelf above refrigerator space, 2no. 800mm base cupboards, 2no. 800mm overhead cupboards, 1 no. 900mm underbench oven and 1no. 900mm hotplate 1 no. 900mm retractable range hood concealed within overhead cupboard, 1no. 450mm drawers,

1no. 900mm base cupboard, 1no. laminated DW provision,

1no. 400mm base cupboard,
Provide additional tiled splash back and bench top to suit. Option contains upgraded specification

10.0m 28.0m

FLOORPLAN OPTIONS

⊟3

__2





ENSUITE OPTION STANDARD COLOUR BOARD

Provide Ensuite upgrade including 1200mm x 900mm polymarble shower base with relocation of vanity, Provide 1200mm x 850mm sliding window. Option contains standard specification

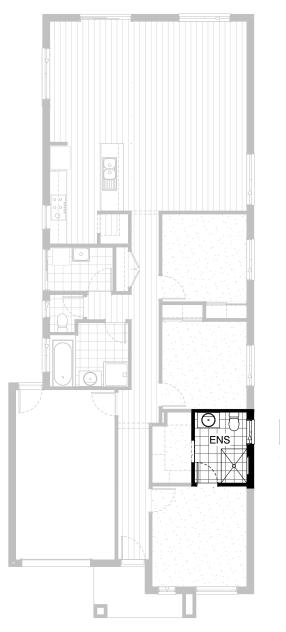
10.0m 28.0m

FLOORPLAN OPTIONS

⊟3

__2





ENSUITE OPTION UPGRADE COLOUR BOARD

Provide Ensuite upgrade including
1200mm x 900mm tied shower base with 300mm x 600mm tiled niche
Relocate vanity.
Provide 1200mm x 850mm sliding window.
Option provides upgrade specification

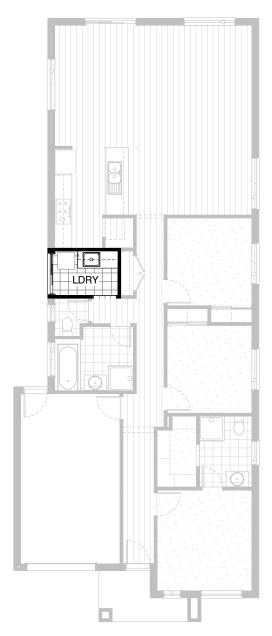
10.0m 28.0m

FLOORPLAN OPTIONS

⊟3

__2





LAUNDRY OPTION STANDARD COLOUR BOARD

Provide Laundry Upgrade including s.s. inset trough in bench top, 1no. 900mm base cabinet, 1no. 450mm base cabinet, 1no. 900mm overhead cabinet, 1no. 450mm overhead cabinet, Additional tiled splashback and bench top to suit. Option contains standard specification

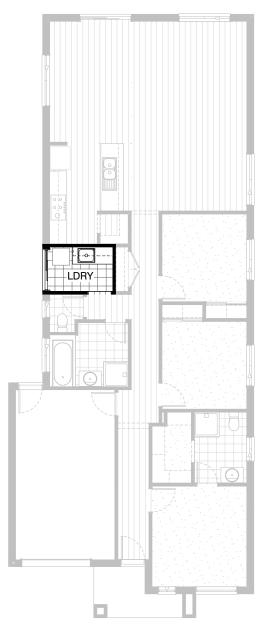
10.0m 28.0m

FLOORPLAN OPTIONS

⊟3

₽2





LAUNDRY OPTION UPGRADE COLOUR BOARD

Provide Laundry Upgrade including s.s. inset trough in bench top, 1no. 900mm base cabinet, 1no. 450mm base cabinet, 1no. 900mm overhead cabinet, 1no. 900mm overhead cabinet, Additional tiled splashback and bench top to suit. Option contains upgraded specification

10.0m 28.0m

FLOORPLAN OPTIONS

⊟3







ALFRESCO OPTION

Provide Alfresco under dwelling roof line to rear of Meals including structural concrete floor, light point and 2no. 470mm x 470mm brick piers.
Option contains standard specification
Option contains standard lighting - NOTE: This option cannot be selected with ELE-1. Increases area by 14.35m².
Increases length by 3240mm.

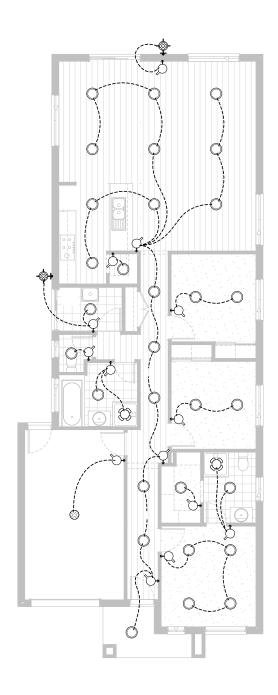
10.0m 28.0m

FLOORPLAN OPTIONS

⊟3

₽2





Option ELE-1

Provide LED lighting upgrade